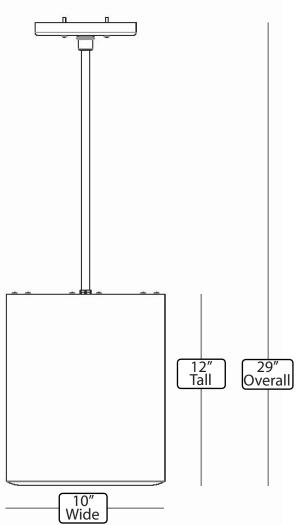
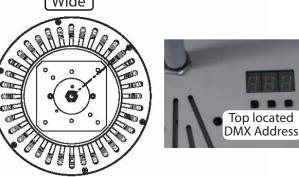
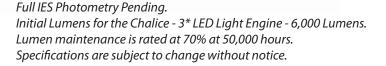
Ghalice

LED Wash







Catalog Number

SS-8CDL-100B-D*-** SSW-8CDL-100B-D*-** SSW-8CDL-100B-L*-** Chalice DMX RGBA Chalice DMX 3K White Chalice SCR Mains Dimmable White

* Add the following code for Lens: VNSP, NSP, MFL, WFL XWFL ** Add the suffix code for Finish: BK=Black WH=White SL=Silver

Features

- •3000°K Luxeon Rebel LEDs
- Interchangeable Lenses: VNSP, NSP,
- MFL, WFL and XWFL.
- •DMX or Mains Dimmable control
- Push Button DMX Addressing
- DMX Passthrough
- •Power: 100W LED driver
- •Weight: Approx 8.5 lbs.
- •ETL, cETL and CE Listed for Indoor Use

Chalice from Altman Lighting is a 100W LED architectural downlight designed for permanent installation and energy savings. Changing lamps in your fixtures has now become a thing of the past.



©Altman Stage Lighting Company, Inc. BRINGING IMAGINATION TO LIGHT